#### 2023 INSTRUCTIONAL ANNUAL PROGRAM PLANNING WORKSHEET

CURRENT YEAR: 2023-2024 PROGRAM: PSYCHIATRIC TECHNICIAN PROGRAM

CLUSTER: HEALTH, AGRICULTURE, WORKFORCE & KINESIOLOGY

NEXT SCHEDULED CPPR: 2023-2024

CURRENT DATE: 2/8/2023

The Annual Program Planning Worksheet (APPW) is the process for:

- reviewing, analyzing and assessing programs on an annual basis
- documenting relevant program changes, trends, and plans for the upcoming year
- identifying program needs, if any, that will become part of the program's Resource Plan (download from this folder) (Please review the <u>Resource Allocation Rubric</u> when preparing the resource plan)
- highlighting specific program accomplishments and updates since last year's APPW
- tracking progress on a Program Sustainability Plan if established previously

Note: Degrees and/or certificates for the *same* program *may be consolidated* into one APPW.

This APPW encompasses the following degrees and/or certificates:

Psychiatric Technician Associate in Science and Psychiatric Technician Certificate of Achievement

#### **GENERAL PROGRAM UPDATE**

Describe significant changes, if any, to program mission, purpose or direction. *If there are not any, indicate: NONE.* 

NONE.

your Program Sustainability Plan.

### PROGRAM SUSTAINABILITY PLAN UPDATE

Was a Program Sustainability Plan established in your program's most recent Comprehensive Program Plan and Review?

Yes	$\square$ If yes, please complete the Program Sustainability Plan Progress Report below
No	☑ If no, you do not need to complete a Progress Report.

If you selected yes, please complete the Program Sustainability Plan Progress Report below after you complete the Data Analysis section. That data collection and analysis will help you to update, if necessary,

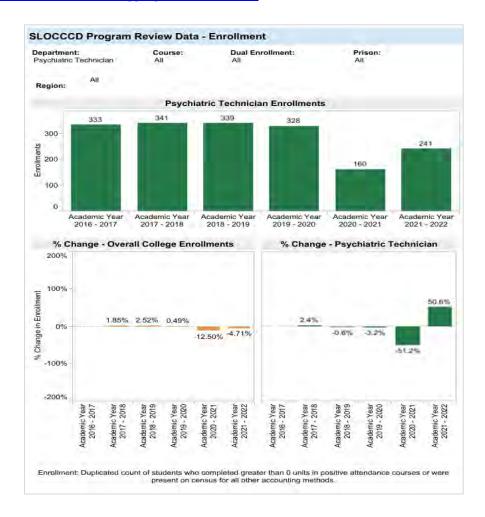
#### DATA ANALYSIS AND PROGRAM-SPECIFIC MEASUREMENTS

Your responses to the prompts for the data elements below should be for the entire program. If this APPW is for multiple degrees and/or certificates, then you MAY want to comment on each degree and/or certificate or discuss them holistically for the entire program being sure to highlight relevant trends for particular degrees and/or certificates if necessary. Responses in this document need only reference the

<sup>1</sup> San Luis Obispo County Community College District Instructional Annual Program Planning Worksheet Approved by Academic Senate April 28, 2017 Document to be Used for Submission Spring, March 6, 2023

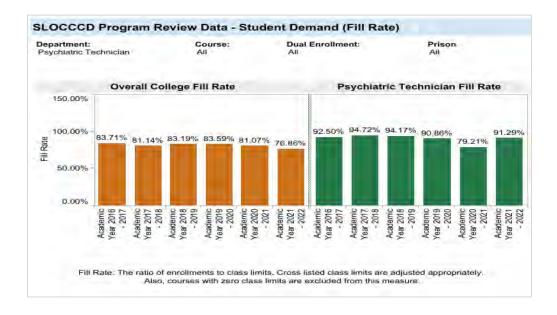
# most recent year's available data.

### A. General Enrollment (Insert Aggregated Data Chart)



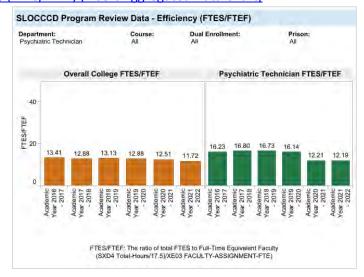
In the academic year of 2020-2021, the PT Program experienced a drop in enrollment due to the COVID-19 pandemic. It is a greater decline than the overall college experience. In the 2023-2022 academic year, the program experienced a greater enrollment percentage than the college. Being able to get students back into face-to-face instruction and clinical sites helped increase the enrollment numbers.

#### B. General Student Demand (Fill Rate) (Insert Aggregated Data Chart)



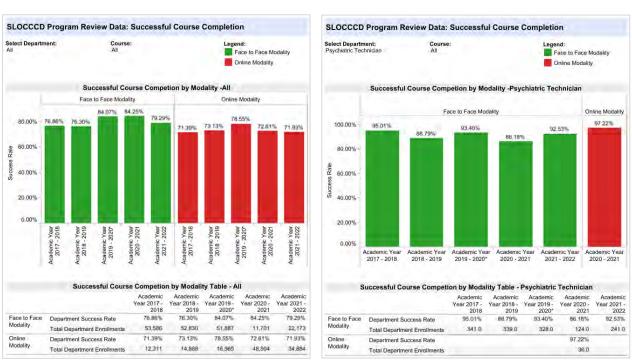
The Program receives applications from students throughout the state. Fill rates are always at 100% at the start of each new cohort. Attrition varies from term to term. Students generally withdraw due to academic or personal issues. Students who drop out are eligible to reapply and re-enter the program within one year on a space-available basis. A list is maintained of students eligible to re-enter. The Program Director and staff attend numerous recruitment events throughout each term and advertise via email and the Cuesta College website. DSH-Atascadero has created a Recruitment Coordinator office that travels state-wide to various recruitment events. The Program Director provides recruitment materials that are distributed at these events. The Program Director and staff hold public informational meetings throughout the year. The demand is above the college student demand.

#### C. General Efficiency (FTES/FTEF) (Insert Aggregated Data Chart)



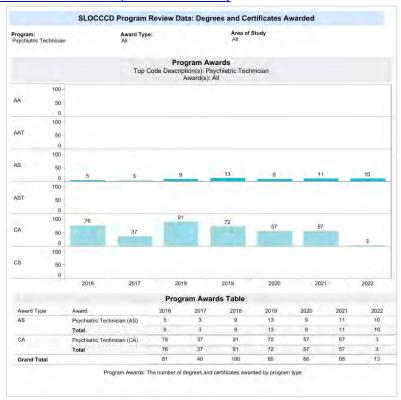
The projected enrollment is 45 students per cohort three times a year. The Psychiatric Technician Program is slightly above the overall college FTES/FTEF in the 2021-2022 academic year. The demand for Psychiatric Technicians continues to grow state-wide. The Psychiatric Technician Program maintains a 1:15 instructor-student ratio for clinical courses as mandated by the BVNPT.

### D. Student Success—Course Completion by Modality (Insert Data Chart)



Successful student course completion rates are above the college-wide success rates. Instructors continue to work closely with students as they identify challenging content. Having regular instructor office hours has allowed students to meet with the instructors if needed. An emphasis on program rigor and student commitment is presented to applicants during the initial application process and again at orientation.

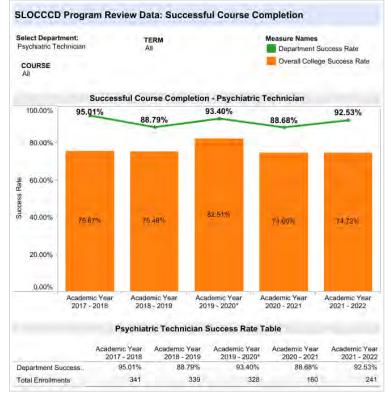
# E. <u>Degrees and Certificates Awarded (Insert Data Chart)</u>



The data shown is inaccurate. The Institutional Research office has been contacted and awaiting corrections. The number of students that received a Certificate of Achievement totals 45 for the 2022 academic year. This total does show a decline in previous academic years. Registration numbers have been low as interested candidates work on the required prerequisites that were re-established in 2021.

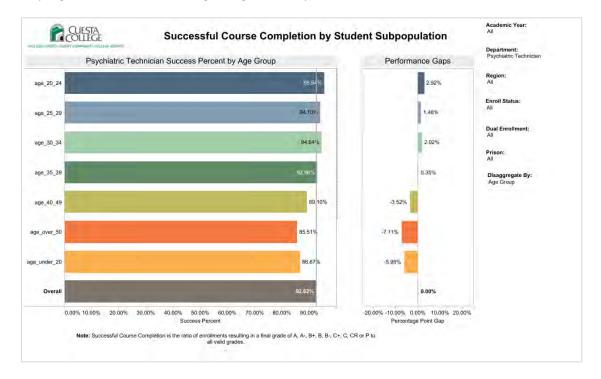
## F. General Student Success – Course Completion (Insert Aggregated Data Chart)

Insert the data chart and explain the observed differences between the program and the college.

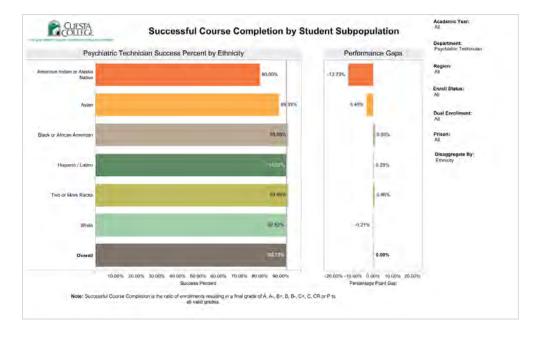


Student course completion rates are higher than college-wide course completion rates. Instructors continue to work closely with students as they identify challenging content. Having regular instructor office hours has allowed students to meet with the instructors if needed. An emphasis on program rigor and student commitment is presented to applicants during the initial application process and again at orientation.

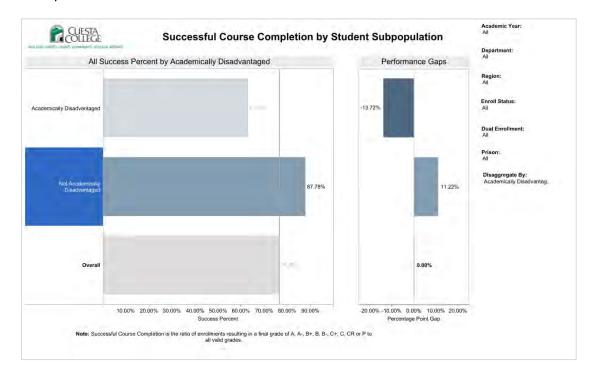
G. Review the <u>Disaggregated Student Success</u> charts; include any charts that you will reference. Describe any departmental or pedagogical outcomes that have occurred as a result of programmatic discussion regarding the data presented.



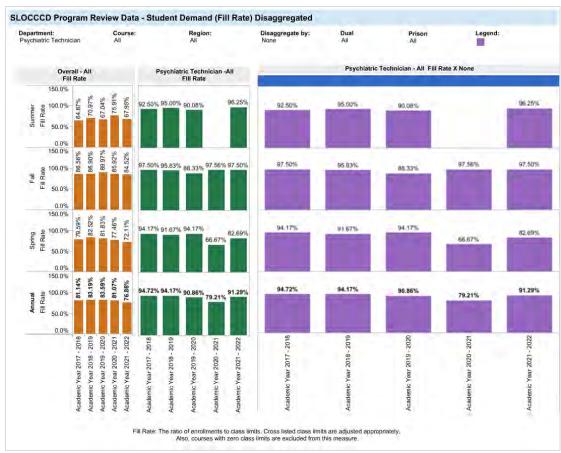
We serve an age group of 18 to over 50 years old. The rigorous curricula of the Psych Tech Program are challenging. However, it is achievable and shows a high success percentage for the age group we attract.



The Psych Tech Program is an extremely well diverse program. The program attracts students from many different ethnicities. All students are treated equally and receive the needed support and encouragement from faculty and staff. ESL students utilize Cuesta resources to assist them in success.



Academically disadvantaged students enrolled in the Psychiatric Technician Program are less successful compared to not academically disadvantaged students. This might be attributed to the rigor of the program. Students complete 61.5 units in a twelve-month program. DSPS services are available and provided for those students that qualify. Students who require testing accommodations are required to test at either of the Cuesta College campuses when the campus is open. During periods when the campus is closed, accommodations are provided at the program classrooms at DSH-Atascadero. Academically disadvantaged students are encouraged to record classroom lectures and utilize a variety of study techniques. Instructors hold early morning and afternoon study/review sessions throughout each term for interested students.



The Psychiatric Technician Program is an ongoing program that registers in Spring, Summer, and Fall. Each semester is documented to have a higher fill rate than the overall-college fill rates. During the 2020-2021 academic year a summer session was not registered due to the extension of the spring term related to the COVID-19 pandemic.

### OTHER RELEVANT PROGRAM DATA (OPTIONAL)

Provide and comment on any other data that is relevant to your programs such as state or national certification/licensure exam results, employment data, etc. If necessary, describe origin and/or data collection methods used.

N/A

### PROGRAM OUTCOMES ASSESSMENT CHECKLIST AND NARRATIVE

#### **CHECKLIST:**

- ☑ All courses scheduled for assessment have been assessed in eLumen.
- ☐ Program Sustainability Plan progress report completed (if applicable).

**NARRATIVE:** NONE.

<sup>9</sup> San Luis Obispo County Community College District Instructional Annual Program Planning Worksheet Approved by Academic Senate April 28, 2017 Document to be Used for Submission Spring, March 6, 2023

# PROGRAM PLANNING / FORECASTING FOR THE NEXT ACADEMIC YEAR

Briefly describe any program plans for the upcoming academic year. These may include but are not limited to the following: (Note: you do not need to respond to each of the items below). If there are no forecasted plans for the program, for the upcoming year, indicate:

The program goal for the upcoming academic year is to bring more awareness of the Psych Tech program to the community. Being able to utilize any marketing and advertising resources available such as billboards, radio and television commercials, and providing additional informational meetings. The research shows the job opportunities for a licensed Psychiatric Technician are great in San Luis Obispo County. Bringing more awareness to our community of program availability will help attract students and fill jobs.

### PROGRAM SUSTAINABILITY PLAN PROGRESS REPORT

This section only needs to be completed if a program has an existing Program Sustainability Plan. Indicate whether objectives established in your Program Sustainability Plan have been addressed or not, and if improvement targets have been met.

			Has the
Area of Decline or	Identified Objective	Planning Steps	Improvement
Challenge	(Paste from PSP)	(Check all that apply)	Target Been
			Met?
		☐ Identified	
Enrollment		☐ Resources Allocated	Select one
		☐ Implemented	
Ctudout Domond		☐ Identified	
Student Demand (Fill Rate)		☐ Resources Allocated	Select one
(Fill Nate)		☐ Implemented	
Efficiency		☐ Identified	
Efficiency (FTES/FTEF)		☐ Resources Allocated	Select one
(11123/11121)		☐ Implemented	
Student Success –		☐ Identified	
Course Completion		☐ Resources Allocated	Select one
Course Completion		☐ Implemented	
Student Success —		☐ Identified	
Course Modality		☐ Resources Allocated	Select one
Course Modality		☐ Implemented	
Degrees and		□ Identified	
Certificates		☐ Resources Allocated	Select one
Awarded		☐ Implemented	

If Program Sustainability Plan is still necessary, provide a brief description of how you plan to continue your PSP and update your PSP to remove any objectives that have been addressed and include any new objectives that are needed.