### 2024 INSTRUCTIONAL ANNUAL PROGRAM PLANNING WORKSHEET

CURRENT YEAR: 2024 PROGRAM(s): GLOBAL STUDIES
CLUSTER: AHMS AREA OF STUDY: SOCIAL SCIENCE

LAST YEAR CPPR COMPLETED: 2022 NEXT SCHEDULED CPPR: NOT APPLICABLE CURRENT DATE: 3/1/2024

The Annual Program Planning Worksheet (APPW) is the process for:

- reviewing, analyzing and assessing programs on an annual basis
- documenting relevant program changes, trends, and plans for the upcoming year
- identifying program needs, if any, that will become part of the program's Resource Plan, which can be downloaded from this SharePoint folder. Please review the Resource Allocation Rubric when preparing the resource plan.
- highlighting specific program accomplishments and updates since last year's APPW
- tracking progress on a Program Sustainability Plan if established previously

**Note**: Degrees and/or certificates for the *same* program *may be consolidated* into one APPW.

This APPW encompasses the following programs of study (degrees and/or certificates):

Global Studies AD-T

### **GENERAL PROGRAM UPDATE**

Describe changes and improvements to the program, such as changes to the mission, purpose, or direction. In particular, indicate any changes that have been made to address equity gaps.

Global studies offers an interdisciplinary examination of major global trends and issues with consideration of the relationships among human activities, physical environments and biological populations throughout the world. An understanding of these global influences and changes provides a broad perspective of current globalization processes that affect the social, cultural, economic, political, and environmental conditions everywhere in the world, and prepares students to become engaged citizens in a complex and dynamic global society, as well as to pursue advanced studies in the Global Studies discipline.

While the mission, purpose, and direction of Global Studies has remained predominantly the same, it can be said that the majority of course offerings have moved toward Distance Education. As such, curriculum and instruction continues to adapt as well. More care has been taken to produce peer-on-peer interaction and a dynamic, clear online experience for students.

#### PROGRAM SUSTAINABILITY PLAN UPDATE

Was a Program Sustainability Plan established in your program's most recent Comprehensive

<sup>1</sup> San Luis Obispo County Community College District Instructional Annual Program Planning Worksheet Approved by Academic Senate November 18, 2022 Document to be Used for Submission Spring, March 4, 2024

Voc. I If you placed complete the Dynaman Cyctainability Blay Dynamas Boyant be	
Yes   If yes, please complete the Program Sustainability Plan Progress Report be	NOI!

No  $\boxtimes$  If no, you do not need to complete a Progress Report.

If you selected yes, please complete the Program Sustainability Plan Progress Report below after you complete the Data Analysis section. That data collection and analysis will help you to update, if necessary, your Program Sustainability Plan.

### DATA ANALYSIS AND PROGRAM-SPECIFIC MEASUREMENTS

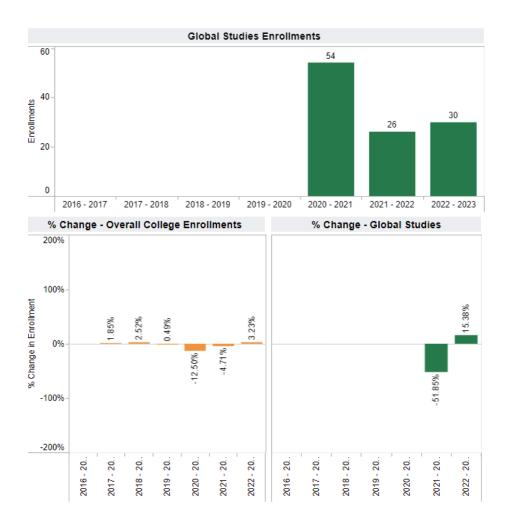
Your responses to the prompts for the data elements below should be for the entire program. If this APPW is for multiple degrees and/or certificates, then you MAY want to comment on each degree and/or certificate or discuss them holistically for the entire program being sure to highlight relevant trends for particular degrees and/or certificates if necessary. Responses in this document need only reference the most recent year's available data.

### A. General Enrollment (Insert Aggregated Data Chart)

Program Plan and Review?

Insert the data chart and explain observed differences between the program and the college.

As a relatively new program at the college, it is thus far difficult to ascertain clear enrollment trends for Global Studies. At times over the past three years, Global Studies has outperformed overall college enrollment trends. Much of the variation in enrollments is due to the number and modalities of sections offered, with DE sections attracting greater enrollments due to greater accessibility.

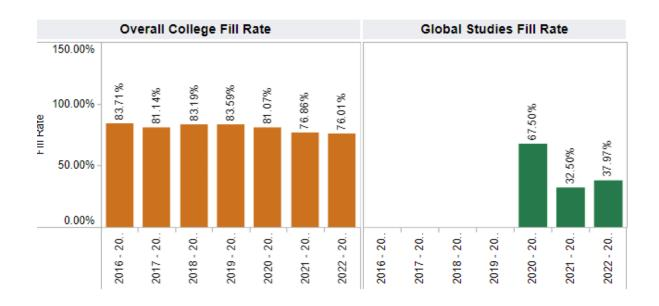


Enrollment: Duplicated count of students who completed greater than 0 units in positive attendance courses or were present on census for all other accounting methods.

# B. General Student Demand (Fill Rate) (Insert Aggregated Data Chart)

Insert the data chart and explain observed differences between the program and the college.

Global Studies courses saw a steep fall in fill rates as overall college enrollment dropped. These results have led to attempts to promote Global Studies for 2024, reaching out to counselors and potential students. These efforts seem to be working, as more recent courses are on an upward trend. Fill rates for 2024 have significantly increased after minimal promotion for courses.



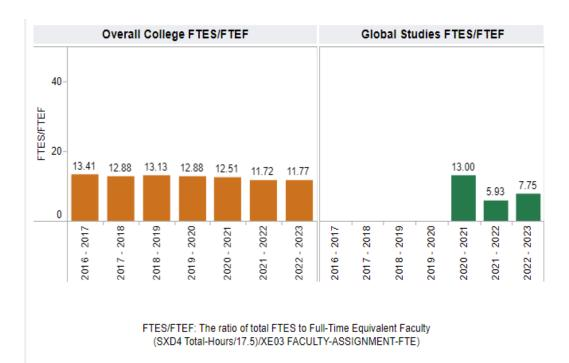
Fill Rate: The ratio of enrollments to class limits. Cross listed class limits are adjusted appropriately.

Also, courses with zero class limits are excluded from this measure.

# C. General Efficiency (FTES/FTEF) (Insert Aggregated Data Chart)

Insert the data chart and explain observed differences between the program and the college.

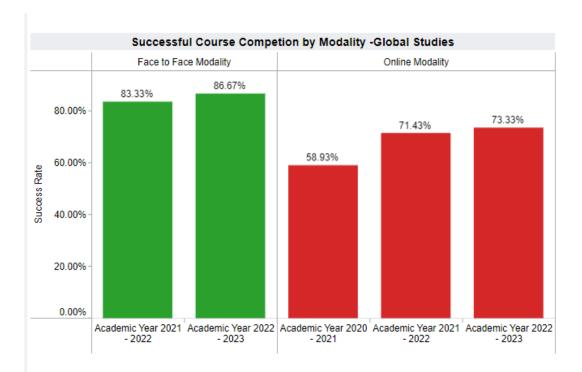
The initial efficiency of Global Studies was higher than the average college efficiency in 2020-21, but has dropped since then. Like above, promotion efforts for Global Studies courses have already begun to show improvements for this metric.



# D. Student Success—Course Completion by Modality (Insert Data Chart)

Insert the data chart and explain observed differences between the program and the college.

Global Studies continues to maintain high success rates in face to face modality. Online success rates are likely lower due to false enrollments in recent years, such as bots. Even so, online success rates are still higher than the college average.



	Successful Course Competion by Modality Table - Global Studies			
		Academic Year 2020 - 2021	Academic Year 2021 - 2022	Academic Year 2022 - 2023
Face to Face	Department Success Rate		83.33%	86.67%
Modality	Total Department Enrollments		12.00	15.00
Online	Department Success Rate	58.93%	71.43%	73.33%
Modality	Total Department Enrollments	56.00	14.00	16.00

# E. Degrees and Certificates Awarded (Insert Data Chart)

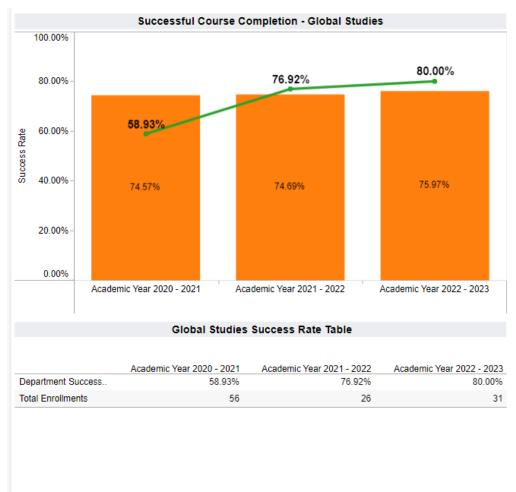
Insert the data chart and explain observed differences between the program and the college.

For a new and small Program that has not had very much promotion to students, the Program has produced an increasing number of degree recipients over the past several years.



F. <u>General Student Success – Course Completion (Insert Aggregated Data Chart)</u>
Insert the data chart and explain observed differences between the program and the college.

Global Studies success rates continue to trend upward over the past several years. These success rates are slightly higher than college averages, which is likely the result of student interest in the online modality of Global Studies.



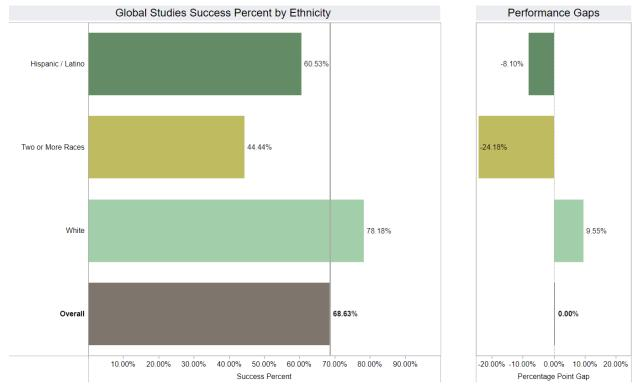
Success: The Percentage of student enrollments resulting in a final grade of "C" or better

G. Review the **Disaggregated Student Success** charts; include any charts that you will reference. Describe any departmental or pedagogical outcomes that have occurred as a result of programmatic discussion regarding the data presented.

The following are some questions you might want to consider:

- What specific groups are experiencing inequities? What patterns do you notice in the data? How have the equity gaps changed since the previous academic year?
- What professional opportunities are your program faculty participating in to address closing equity gaps?
- What strategies, policies and/or practices in your program have you implemented or what could be improved to better support students who experience equity gaps?

Global Studies will continue to pursue curriculum and curriculum delivery that addresses equity gaps. As this is the first time that this data is available for this Department, there are no trends as of yet.



Note: Successful Course Completion is the ratio of enrollments resulting in a final grade of A, A-, B+, B, B-, C+, C, CR or P to all valid grades.

# PROGRAMS AND CURRICULUM REVIEW PROGRESS

A. For the following questions, please refer to the 5-year update calendar in the Curriculum Review Worksheet (or classic template if your last CPPR was conducted before 2023) from your most recent CPPR.

List those programs of study (degrees and/or certificates) and courses that were scheduled for major or minor modification during the \_N/A\_\_\_ year in the 5-year calendar of the Curriculum Review Worksheet.

#### NONE

From the list generated in #1, identify those programs of study and courses that underwent the scheduled modifications during the \_\_\_\_\_ year. Complete the table below for those items only.

Program of Study <b>OR</b> Prefix and Course #	Major/Minor Modification (select one)	Date completed (semester and year)

<sup>9</sup> San Luis Obispo County Community College District Instructional Annual Program Planning Worksheet Approved by Academic Senate November 18, 2022 Document to be Used for Submission Spring, March 4, 2024

From the list generated in #1, identify those programs of study and courses that did **not** undergo the modifications for which they were scheduled during the \_\_\_\_\_ year. Complete the table below for those items only.

Program of Study OR Prefix and Course #	Past Due Date for Modification	Briefly state why modification was not completed on schedule	Re-scheduled date for modification (must be within 1 year)

B. For the following questions, please refer to Part A, #3 of the previous year's APPW (please also refer to any APPW completed since your most recent CPPR which have incomplete curriculum updates that aren't already referenced in the previous year's APPW).

List those programs of study and courses that are listed in previous APPW that were listed under #3. Complete the table below for those items only. If there were no courses included under #3 of previous APPW, please type "N/A" in the first row of the table.

Program of Study OR Prefix and Course #	Past Due Date for Modification	Re-scheduled date for modification	Completed (yes or no)

From the list generated in #1, identify those programs of study and courses that did **not** undergo the modifications for which they were scheduled during the \_\_\_\_\_ year. Complete the table below for those items only. You may leave this table blank if you wrote "N/A" for the previous table.

Program of Study OR Prefix and Course #	Past Re- scheduled Due Date for Modification	Briefly state why modification was not completed as rescheduled	Second re- scheduled date for modification (must be within 6 months)

# OTHER RELEVANT PROGRAM DATA (OPTIONAL)

Provide and comment on any other data that is relevant to your program such as state or national certification/licensure exam results, employment data, etc. If necessary, describe origin and/or data collection methods used.

### PROGRAM OUTCOMES ASSESSMENT CHECKLIST AND NARRATIVE

CII	i e	CI	71	1	CT	г
CH	Ľ	ы	N	ы	ы	L

$\boxtimes$	SLO assessment cycle calendar is up to date.
$\boxtimes$	All courses scheduled for assessment have been assessed in eLumen.
	Program Sustainability Plan progress report completed (if applicable).

#### **NARRATIVE**

Briefly describe program changes, if any, which have been implemented in the previous year as a direct result of the Program or Student Services Learning Outcomes Assessment. If no program changes have been made as results of Program or Student Services Learning Outcomes Assessment, indicate: NONE.

### PROGRAM PLANNING / FORECASTING FOR THE NEXT ACADEMIC YEAR

Briefly describe any program plans for the upcoming academic year. These may include but are not limited to the following: (Note: you do not need to respond to each of the items below). If there are no forecasted plans for the program, for the upcoming year, indicate: NONE.

- A. New or modified plans for achieving program-learning outcomes and addressing equity gaps
- B. Anticipated changes in curriculum, scheduling or delivery modality
- C. Levels, delivery or types of services
- D. Facilities changes
- E. Staffing projections
- F. Other

The courses will continue to be offered each semester with efforts to promote the Program. There will also be development of a new course, Global Comparative Ethnicity, that would examine ethnicity, ethnogenisis, and the ways that ethnicity defines and affects different human groups throughout the world.

### PROGRAM SUSTAINABILITY PLAN PROGRESS REPORT

This section only needs to be completed if a program has an existing Program Sustainability Plan. Indicate whether objectives established in your Program Sustainability Plan have been addressed or not, and if improvement targets have been met.

			Has the
Area of Decline or	<b>Identified Objective</b>	Planning Steps	Improvement
Challenge	(Paste from PSP)	(Check all that apply)	Target Been
			Met?
		$\square$ Identified	
Enrollment		☐ Resources Allocated	Select one
		$\square$ Implemented	
Charlent Dansand		☐ Identified	
Student Demand		☐ Resources Allocated	Select one
(Fill Rate)		$\square$ Implemented	
		☐ Identified	
Efficiency		☐ Resources Allocated	Select one
(FTES/FTEF)		$\square$ Implemented	
Cl. deat Conserve		□ Identified	
Student Success –		☐ Resources Allocated	Select one
Course Completion		$\square$ Implemented	
Cl. dayl C		□ Identified	
Student Success —		☐ Resources Allocated	Select one
Course Modality		$\square$ Implemented	
Degrees and		□ Identified	
Certificates		☐ Resources Allocated	Select one
Awarded		$\square$ Implemented	

If Program Sustainability Plan is still necessary, provide a brief description of how you plan to continue your PSP and update your PSP to remove any objectives that have been addressed and include any new objectives that are needed.